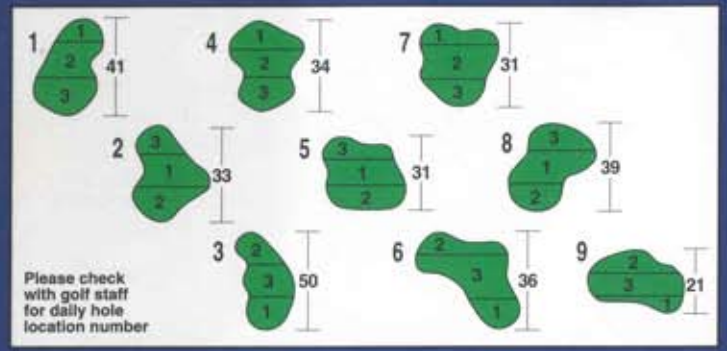


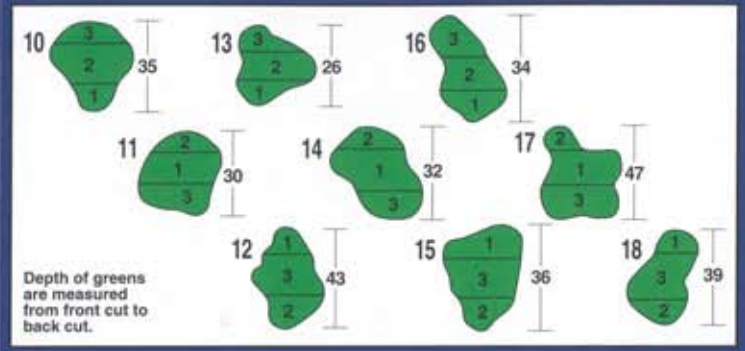


| HOLE Slope/Rating | 1 | 2 | 3 | 4 | 5 | 6 | 7 | 8 | 9 | OUT |
|---|---|---|---|---|---|---|---|---|---|---|
| TOURNAMENT 138/74.6 | 410 | 416 | 554 | 175 | 453 | 436 | 215 | 470 | 464 | 3593 |
| PLAYERS 129/71.1 | 366 | 393 | 537 | 150 | 416 | 365 | 190 | 446 | 383 | 3246 |
| CLUB M 125/68.7 W 141/75.9 | 341 | 376 | 515 | 123 | 375 | 348 | 165 | 414 | 350 | 3007 |
| STADIUM 130/72.9 | 311 | 340 | 377 | 98 | 350 | 322 | 137 | 395 | 329 | 2659 |
| PAR | 4 | 4 | 5 | 3 | 4 | 4 | 3 | 4 | 4 | 35 |
| | | | | | | | | | | |
| | | | | | | | | | | |
| +/- | | | | | | | | | | |
| | | | | | | | | | | |
| | | | | | | | | | | |
| | | | | | | | | | | |
| HANDICAP | 14 | 8 | 4 | 18 | 6 | 12 | 16 | 2 | 10 | |

DATE SCORER

| PLAYER | 10 | 11 | 12 | 13 | 14 | 15 | 16 | 17 | 18 | IN | TOT | HCP | NET |
|---|---|---|---|---|---|---|---|---|---|---|---|---|---|
| | 403 | 469 | 195 | 595 | 477 | 552 | 162 | 332 | 438 | 3623 | 7216 | | |
| | 385 | 439 | 170 | 552 | 419 | 468 | 143 | 292 | 411 | 3279 | 6525 | | |
| | 363 | 408 | 149 | 528 | 396 | 439 | 120 | 254 | 385 | 3042 | 6049 | | |
| | 340 | 372 | 124 | 486 | 361 | 403 | 100 | 246 | 364 | 2796 | 5455 | | |
| | 4 | 4 | 3 | 5 | 4 | 5 | 3 | 4 | 4 | 36 | 71 | | |
| | | | | | | | | | | | | | |
| | | | | | | | | | | | | | |
| | | | | | | | | | | | | | |
| | | | | | | | | | | | | | |
| | | | | | | | | | | | | | |
| | | | | | | | | | | | | | |
| | 11 | 1 | 15 | 5 | 7 | 9 | 17 | 13 | 3 | | | | |

ATTEST CLUB ☐ STADIUM ■

CHECK TEES PLAYED TOURNAMENT ■ PLAYERS ■